▲□▶ ▲□▶ ▲□▶ ▲□▶ ■ ●の00

brmson (YodaQA) A DeepQA-style Question Answering Pipeline

Petr Baudiš (pasky@ucw.cz)

FEE CTU Prague; brmlab hackerspace

Summer 2014

Introduction

YodaQA Architecture

Current Performance

Review, Future Work

Outline

1 Introduction

2 YodaQA Architecture

3 Current Performance

4 Review, Future Work

▲□▶ ▲□▶ ▲臣▶ ▲臣▶ 二臣 - のへで

First year **PhD student** at FEE CTU Prague (Petr Pošík), Masters degree in AI from Charles University in Prague

Strong software engineering background: The original Git team, GNU libc development, many open source projects, freelancing

Solid AI, RL background: Computer Go research (MCTS software Pachi — top OSS program, ~4th worldwide)

Basic ML, optimization background: Algorithm portfolios, etc.

Newbie in Natural Language Processing!

▲□▶ ▲□▶ ▲□▶ ▲□▶ □ ● ●

Introduction ○●○○○	YodaQA Architecture	Current Performance	Review, Future Work 0000
brmson			

A Question Answering system inspired by **IBM Watson** and its DeepQA pipeline architecture.

- Practicality
- Primary goals: Extensible design
 - Scientific rigor

▲□▶ ▲□▶ ▲□▶ ▲□▶ ■ ●の00

Current aims: Open-domain factoid questions (TREC QA), generating (not choosing) the right answers.

Multiple implementations: BlanQA (legacy), YodaQA (current)

▲□▶ ▲□▶ ▲□▶ ▲□▶ ■ ●の00

brmson: BlanQA (legacy)

- BlanQA: Legacy pipeline based on CMU's OAQA
- Java, UIMA without CAS branching, UIMA-ECD
- Architecture based on OAQA helloqa prototype GitHub branch, but rewritten almost from scratch
- enwiki in solr, Ephyra answer type system,
 Ephyra modules provide the actual algorithms and rules
- Complete setup documentation, fairly clean code
- Interfaces: Interactive and chatbot (IRC)
- Functional OAQA end-to-end pipeline!

YodaQA Architecture

Current Performance

Review, Future Work

▲□▶ ▲□▶ ▲□▶ ▲□▶ □ ● ●

Second Thoughts on OAQA

Unhappy with OAQA architecture:

- "Single CAS for each phase" model does not fit UIMA
 - Prevents reuse of most third-party UIMA annotators
 - Prevents scalability
 - Ideally, each *real* subject of analysis should have its own UIMA CAS and subject-of-analysis
- UIMA-ECD source code is rather...opaque
- Unsatisfactory documentation wrt. the big picture
- Fixed answer type system unsatisfactory (though perhaps not essential in OAQA)

YodaQA Architecture

Current Performance

Review, Future Work

▲□▶ ▲□▶ ▲□▶ ▲□▶ □ ● ●

brmson: YodaQA (current)

- YodaQA: "Yet anOther Deep Answering pipeline"
- Designed and implemented from scratch again
- Java, UIMA, DeepQA-style CAS branching, UIMAfit
- Architecture based on simplified DeepQA (as published)
- Every entity (question, retrieved document, answer) == CAS
- NLP analysis: Third-party UIMA annotators via DKPro
- Uses type coercion and parse trees instead of a fixed type system and regexs; no Ephyra components

Introduction 00000 YodaQA Architecture

Current Performance

Review, Future Work

Outline

1 Introduction

2 YodaQA Architecture

3 Current Performance

4 Review, Future Work

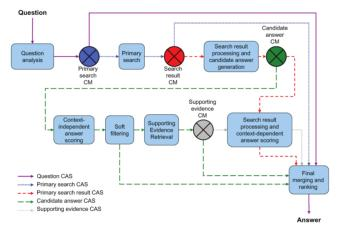
◆□▶ ◆□▶ ◆三▶ ◆三▶ ○○◇

Introduction	YodaQA Architecture	Current Performance	Review, Fu
00000	●0000		0000

iture Work

▲ロ ▶ ▲周 ▶ ▲ 国 ▶ ▲ 国 ▶ ● の Q @

YodaQA Pipeline



DeepQA architecture (Epstein et al., Making Watson fast). A series of CAS multipliers.

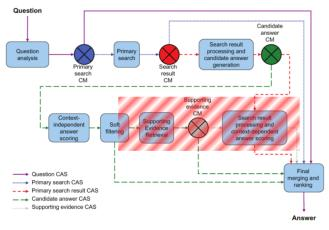
YodaQA Architecture

Current Performance

Review, Future Work

▲□▶ ▲□▶ ▲□▶ ▲□▶ ■ ●の00

YodaQA Pipeline



Architecture inspired by DeepQA, but many modules are obviously much simpler.

Introduction	YodaQA Architecture	Current Performance	Review, Future Work
00000	00●00		0000
	A 1 1		

Question Analysis

- Full dependency parse
- Focus generation (hand-crafted dependency, pos rules)
 - What was the first book written by Terry Pratchett?
 - The actor starring in Moon?
- LAT (Lexical Answer Type) generation (from focus)
 - Where is Mount Olympus? location
- Clues (search keywords, keyphrases) generation:
 - POS and constituent whitelist
 - Selecting verb (hand-crafted rules)
 - Named entities
 - Focus and the NSUBJ constituent
 - enwiki article title exact match

Outcome: Set of Clue and LAT annotations in QuestionCAS

◆□▶ ◆□▶ ◆□▶ ◆□▶ □ ○ ○ ○

Introduction 00000		YodaQA Architecture 000●0	Current Performance	Review, Future Work 0000
•	-			

Answer Production

Two answer production pipelines run independently in parallel (custom flow controller developed).

- *SolrFull:* Passage-yielding search
 - *Fulltext:* Full-text + title search for clues, passages containing clues are considered
 - *Title-in-clue:* Title search for clues, initial passage is considered
 - Passages are parsed, NEs and NPs not containing clues are answer candidates
- SolrDoc: Full-text search for clues, document titles are answer candidates

Outcome: Set of CandidateAnswer CASes

Introduction	YodaQA Architecture	Current Performance	Review, Future Work
00000	0000●		0000
Answer Ar	nalysis		

Our focus has been maximizing the chance that the right candidate answer enters this phase, answer scoring is pretty naive for now.

- Each answer is POS-tagged and has dependency tree
- Focus and LAT (Lexical Answer Type) generated (dependency roots plus some hand-crafter rules)
- Type coercion of question + answer LAT: Unspecificity is path length in the WordNet (hypernymy, hyponymy) graph
- Naive Answer Score:

$$\sum (e^{-tyCorUnspec} \cdot passScore \cdot solrRelevance)$$

where $passScore = \sqrt{\#clueMatches}$ or 2

• N.B. no parameter tuning performed so far!

Introduction 00000 YodaQA Architecture

Current Performance

Review, Future Work

Outline

1 Introduction

2 YodaQA Architecture

3 Current Performance

4 Review, Future Work

▲□▶ ▲□▶ ▲三▶ ▲三▶ 三三 のへで

Introduction 00000	YodaQA Architecture	Current Performance	Review, Future Work 0000
Testing Da	ataset		

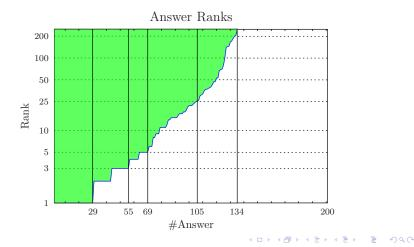
- TREC QA 2002 + 2003 XML datasets converted to plaintext
- Filtered only questions with a single answer (avoiding some ambiguity)
- First 200 questions from this dataset are our first testing set
- Somewhat informative, but less than perfect
- Questions are tied to particular data sources, many ambiguities or imprecisions
- 200 is current practical limit for measurement turn-around (3-4 hour evaluation runs on my home computer)

▲□▶ ▲□▶ ▲□▶ ▲□▶ ■ ●の00



Experimental Results

Candidate answer binary recall: 67.0% (134/200) Final answer accuracy: 14.5% (29/200)



Introduction	YodaQA Architecture	Current Performance	Review, Future Work
00000		00●0	0000
Analysis Too	ols		

```
$ data/eval/trecnew-single200-measure.sh
```

. . .

\$ data/e	<pre>\$ data/eval/tsvout-stats.sh head -n 5</pre>						
3b46430	14-08-14	CluesMergeByText: Al	29/134	14.5%/67.0%	as	0.424	
fdb239b	14-08-11	Revert "CluesToConce	23/131	11.5%/65.5%	as	0.395	
4cd 4 a 09	14-08-10	Clue: Add a label fe	21/131	10.5%/65.5%	as	0.390	
e8ad387	14-08-10	SolrFullPrimarySearc	24/131	12.0%/65.5%	as	0.389	
acf17eb	14-08-10	ClueConcept, CluesTo	18/126	9.0%/63.0%	as	0.372	

```
$ data/eval/tsvout-compare.sh 01718ca 8fc9856
----- Gained answer to:
1424 Who wo... for best actor in 1970? George C. Scott 0.00 1.00
----- Improved score for:
1417 Who wa... in less than four minutes? Roger Bannister 0.57 0.77
----- Worsened score for:
1408 Which ... Lionel Jospin a member of? Socialist 0.31 0.30
----- Lost answer to:
1427 What w... spaceship on the moon? Eagle 0.04 0.00 $
```

Introduction	YodaQA Architecture	Current Performance	Review, Future Work
00000		000●	0000

AdaptWatson-style Analysis Snapshot

- 1407 When did the shootings at Columbine happen? | April 20\s?, 1999 #stopwords/#synsets Columbine High School massacre does not appear; ignore "happen" or add synset that includes "occur"
- 1439 How deep is Crater Lake? | 1\s?,\s?932 feet #wikipieces "Crater Lake" yields "crater lake" matches and never the main article; also, it should be 1,943 feet
- 1666 What is the name of the US military base in Cuba? | Guantanamo #abbrev US -> U.S., then should work (answer Guantánamo!)
- 1606 What is the boiling point of water? | 212 degrees Fahrenheit 100 °C

. . .

#wikipieces (7) - for all NPs/NEs/nouns in question, include sametitled wikipedia articles in primary search; furthermore, do not split such to sub-clues? #synsets (6) - include synsets instead of words #abbrev (4) - acronym generation / expansion; e.g. PC = P.C. = Personal Computer; in expansion, try using #redirects? Introduction 00000 YodaQA Architecture

Current Performance

Review, Future Work

Outline

1 Introduction

2 YodaQA Architecture

3 Current Performance



▲□▶▲□▶▲≡▶▲≡▶ ≡ のへ⊙

brmson: YodaQA vs. Primary goals

Practicality

- Detailed setup instructions (including data sources setup!)
- Detailed design documentation
- Interactive user interface
- Open source (ASL2 licence), clean code and build system

Extensible design

- UIMA + DeepQA structure: Easy pipeline branching and addition of new modules
- DKPro: Third-party UIMA annotators (tokenizers, parsers, etc.) are freely replaceable
- Internal UIMA components are as finegrained as possible

Scientific rigor

- Gold Standard interface, TREC QA based dataset
- All datasets, evaluation tools and measurements published
- AdaptWatson methodology for performance analysis driving development
- TODO: Cleaned up datasets, use larger test set

brmson: YodaQA vs. Primary goals

Practicality

- Detailed setup instructions (including data sources setup!)
- Detailed design documentation
- Interactive user interface
- Open source (ASL2 licence), clean code and build system

Extensible design

- UIMA + DeepQA structure: Easy pipeline branching and addition of new modules
- DKPro: Third-party UIMA annotators (tokenizers, parsers, etc.) are freely replaceable
- Internal UIMA components are as finegrained as possible

Scientific rigor

- Gold Standard interface, TREC QA based dataset
- All datasets, evaluation tools and measurements published
- AdaptWatson methodology for performance analysis driving development
- TODO: Cleaned up datasets, use larger test set

brmson: YodaQA vs. Primary goals

Practicality

- Detailed setup instructions (including data sources setup!)
- Detailed design documentation
- Interactive user interface
- Open source (ASL2 licence), clean code and build system

Extensible design

- UIMA + DeepQA structure: Easy pipeline branching and addition of new modules
- DKPro: Third-party UIMA annotators (tokenizers, parsers, etc.) are freely replaceable
- Internal UIMA components are as finegrained as possible

Scientific rigor

- Gold Standard interface, TREC QA based dataset
- All datasets, evaluation tools and measurements published
- AdaptWatson methodology for performance analysis driving development
- TODO: Cleaned up datasets, use larger test set

Current Performance

YodaQA: Future Work

My personal plan:

- More aggressive usage of Wordnet synsets, and other tweaks based on performance analysis
- Parameter optimization to boost answer scoring precision
- Basic evidence gathering for top candidate answers
- Declare and publish baseline experimental testbed

With more contributors:

- Cleaned up testing dataset
- UIMA component unit tests
- Verification dataset runs with human judges
- Scale-out, parallelization and memory usage optimizations

▲ロ ▶ ▲周 ▶ ▲ 国 ▶ ▲ 国 ▶ ● の Q @

 Apply to some real-world projects and domains YodaQA Architecture

Current Performance

Review, Future Work

Long-term Plans and Goals

• Post-YodaQA architecture reformulation as IE problem:

Latent knowledge graph paradigm

(QA pipeline as on-demand population of semantic network; answer retrieved by path search, scored by edge coercion)

- brmson-based startup: Looking for good business cases
- Disembodied autonomous agent: QA with deduction + goal-setting + planning (maybe in 15 years)
- Personal: Internship at NII Tokyo in 1st quarter 2015 (answering of Physics questions in university entry exams)

Introduction 00000	YodaQA Architecture	Current Performance	Review, Future Work 000●
Conclusion			

- Practical, open source QA system
 - Clean architecture and development methodology
 - Reasonably documented!
 - Clear path forward, towards reference experimental testbed
 - Immediate tasks: Improve basic answer scoring, add evidence gathering
- Interested in any sort of collaboration with people at CMU (or elsewhere)

pasky@ucw.cz petr.baudis@gmail.com

Thank you for your attention!

▲□▶ ▲□▶ ▲□▶ ▲□▶ ■ ●の00